

Automated optical approaches for marine phytoplankton observation and monitoring in coastal seas within the JERICO-Next (H2020) network Artigas L. F. (CNRS LOG ULCO), Aardema H. (RWS), Claquin P. (CNRS BOREA), Créach V. (CEFAS), de Blok R. (VLIZ), Debusschere E. (VLIZ), Deneudt K. (VLIZ), Grégori G. (CNRS MIO), Hébert P.-A. (ULCO LISIC), Houliez E. (ULCO LISIC), Karlson B. (SHMI), Kromkamp J. (NIOZ), Lahbib S. (CNRS MIO), Lefebvre A. (IFREMER), Lizon F. (CNRS LOG U Lille), Louchart A. (CNRS LOG ULCO), Möller, K.O. (HZG), Poisson-Caillault E. (ULCO LISIC), Rijkeboer M. (RWS), Tyberghein L. (VLIZ), Thyssen M. (CNRS MIO), Seppälä J. (SYKE), Stemmann L. (CNRS LOV SU), Van Dijk M. (CNRS LOG), Veen A. (RWS), Wacquet G. (CNRS LOG), Ylöstalo P. (SYKE), Wollschläger J. (HZG), Puillat I. (IFREMER)

**Context & Objectives:** Phytoplankton current monitoring is based on discrete sampling and reference laboratory methods such as microscopic identification and counts, as well as pigment analysis and, since a decade, molecular analysis.

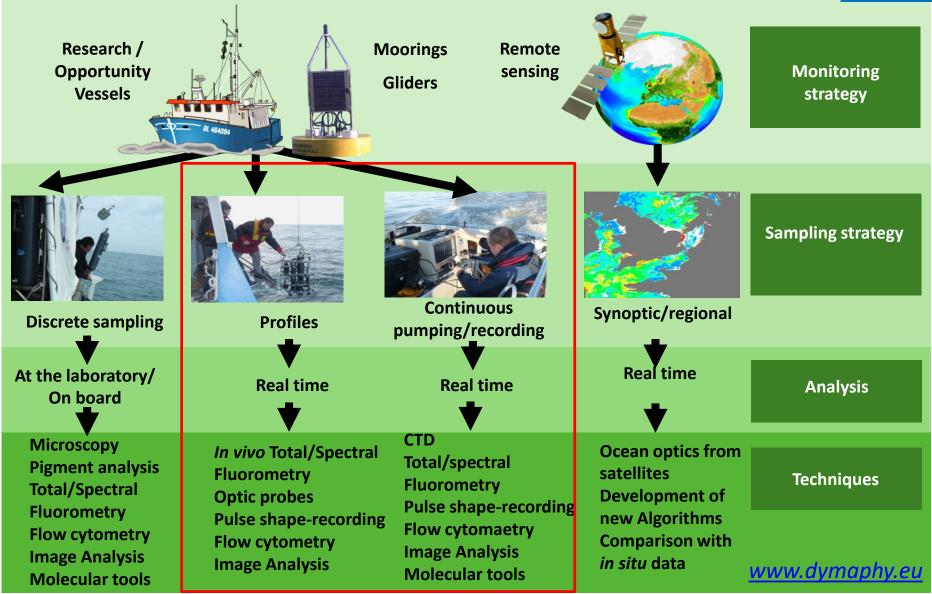
Notwithstanding their accuracy in terms of taxonomical resolution, the sampling frequency/spatial coverage of these long-term series (discrete stations sampled monthly or fortnightly) or extended spatial series of observations (short duration dedicated cruises) might not be sufficient to fully understand and evidence of phytoplankton dynamics.

In order to address phytoplankton temporal changes and spatial distribution at fine resolution, automated *in vivo* and *in situ* approaches were explored, inter compared and implemented in different coastal systems within the Joint European Research network for Coastal Observatories – Novel European EXperTise for coastal observatories (JERICO-NEXT- H2020, 2015-2019).

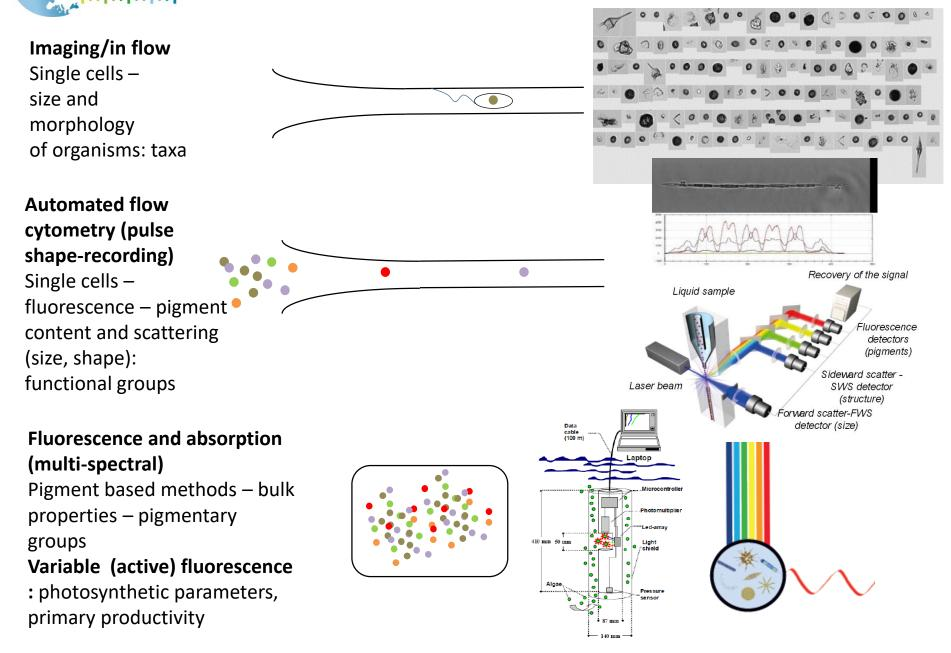
**Methods:** Three main techniques, image in-flow acquisition and analysis, pulse shape-recording flow cytometry, as well as multispectral and variable fluorometry were implemented into platforms or vessels in a variety of coastal systems of different hydrological and ecological characteristics

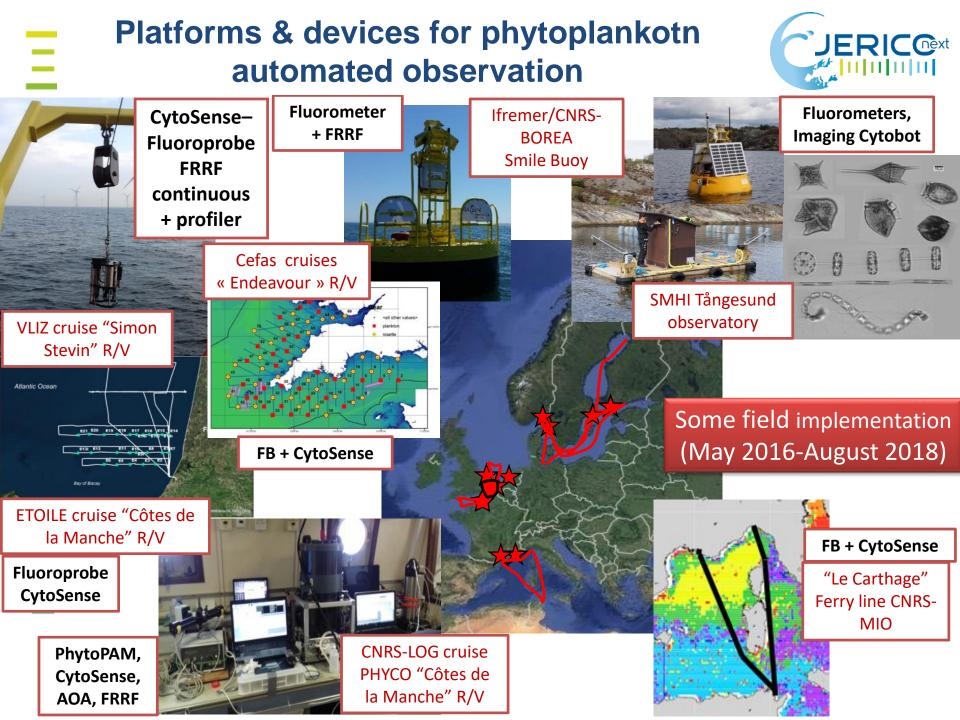
## **JERICO** Approaches for phytoplankton observation





## **RICOM** Automated observation of phytoplankton





fremer ذ 🛍

**Results:** The operability (procedures, data analysis, data vocabulary) and the discrimination (classification tools) capacity of different automated techniques addressing phytoplankton dynamics, diversity (at low or high taxonomical and/or functional levels) and productivity were addressed.

Automated tools for raw data analysis were settled and improved and are being made available for the scientific community.

Moreover, advances were made for defining a common vocabulary to advance in their inclusion into general or specialized data bases.

A combination of selected phytoplankton automated observation approaches, based on single cell/particle or bulk optical characteristics, were implemented in several coastal & marine systems ranging from oligotrophic (West Mediterranean) to mesotrophic and eutrophic marine waters (Channel, North Sea & Baltic Sea) and it was possible to tackle the conditions of different phytoplankton blooms developments as well as the variability of pghytoplankton diversity at fine temporal and spatial resolution.

**Conclusions/Perspectives:** Novel automated techniques provided new insights into phytoplankton dynamics at fine spatial (horizontal and vertical) and temporal scales and useful complementary information for calculation of indicators of the environmental state, trends and potential regime shifts within marine ecosystems. We need to continue working on their automation and discrimination capabilities, as well as moving towards their widespread implementation in sustained coastal platforms.